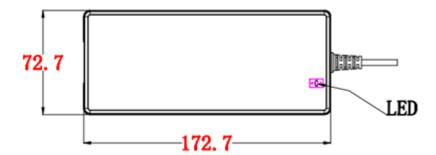
Lead Acid Charger Specifications V1.0				
Client:				
Model:	ΑΡ-ΡΝ120-24 ΑΥΤΟΜΑΤΟΣ ΦΟΡΤΙΣΤΗΣ ΜΠΑΤΑΡΙΩΝ 120W 24V			
Format:	29.2V 4A			
P/N:				
Date:	2023/09/23			

# **Catalog**

1. Overview
2. Product main specifications······ 4
3. Environmental conditions · · · · · 4
4. Electrical characteristics ······ 5
(1)Input <b>5</b>
(2)Output • • • • • 5
(3)Protection ••••••••••••••••••••••••••••••••••••
(4)Charging status and charging curve ······ 6
5. Safety regulations and EMC······7
6. Environmental test requirements 9
7.Mechanical characteristics and connector definition ······10
8. Precautions ······11
9. Packaging, transportation, storage······11
10. Reliability13

#### 1. Overview



The model AP-PN120-24 charger by natural air. The input voltage range is 100-240Vac, the single-channel voltage is up to 29.2V, and the maximum current is 4A. The power supply has reverse polarity protection. The entire power supply is designed in strict accordance with safety regulations.

## 2. Product main specifications

Output Power	Rated input voltage	Output voltage	Output current	Stable voltage accuracy
116.8W	100-240Vac	29.2Vdc	4A	±0.2V

#### 3. Environmental conditions

NO.	Project	Technical index	Unit	Remark
1	Operating temperature	-10∼+40, Typical value 25	°C	Full load
2	Storage temperature	-40~70, Typical value 25	°C	
3	Relative humidity	10% — 90%		Non-condensing
4	Elevation	≤2000	m	Normal operation
5	Cooling method	by natural air		

#### 4. Electrical characteristics

(1)	Input			
NO.	Project	Technical index	Unit	Remark
1.1	Rated input voltage	100-240	Vac	
1.2	Input voltage range	90-264	Vac	
1.3	Input inrush current	≤100	A	Vin=264Vac, Maximum load, 25°C
1.4	Input current Max	2.5	A	Vin=100Vac Maximum load
1.5	AC input voltage frequency	47—63	Hz	
(2)	Output			
NO.	Project	Technical index	Unit	Remark
2.1	Output voltage	29.2	Vdc	
2.2	Output constant current	4±0.2	A	
2.3	Stable voltage accuracy	±0.2	V	
2.4	Charge transfer current	200-400	mA	
2.5	Efficiency	≥88%		input 220Vac Max load
(3)	Protection		1	l
NO.	Project Technical index Remark			Remark

3.1	Output short circuit protection	The charger will automatically shut down when a short circuit occurs on the charger output.		
3.2	Output overvoltage protection	When the DC output voltage ≥ 1.05 Vout, the charger turns off the output Close		
3.3	Output overcurrent protection	When the charger output current $\geqslant 1.1$ Iout, the charger turns off the output		
3.4	Reverse polarity protection	When the battery's positive and negative terminals are reversely connected to the charger output, the charger will automatically shut down		
(4)	Charging indication	status and charging curve		
NO.	Project	Technical index		
4.1	Power on state	LED is green light		
4.2	Charging state	LED is Red light		
4.3	Battery charging full state	LED is green light		
4.4	Abnormal state	LED is red light (twinkling)		
4.5	Charge curve	Sealed lead-acid battery charging curve  电压&电流 Voltage&Current  1/4I TISS@n  T1  T2  T3  Bj向 Time		

# **5.Safety regulations and EMC**

NO.	Project		Standard (or test conditions)	Remark
1	Anti- Electricity Strong Degree	input - output	3000Vac/10mA/1min	No flash arc, no breakdown
2	Absolutely edge Electricity Hinder		≥10MΩ@500Vdc	Under normal atmospheric pressure, relative humidity is 90%, when the test DC voltage is 500V
3	Safety certification		FCC CE certification	
4	Leakage current		<3.5mA	
		Conducted interference	CLASS B	EN55014
		Radiation interference	CLASS B	EN55014 FCC CLASS B
4	EMC 4 requirements EMC	Air discharge	±8KV	IEC61000-4-2 (B)
		Contact discharge	±6KV	
		Radiation immunity	80-2000MHz 10V/m 80%AM (1KHz)	EN61000-4-3 (A) ETSI EN300 386 V1.3.1(2001)

	Conducted immunity	0.15— 80MHz 3V 80% AM (1KHz) Source impedance 150 Ohm	IEC61000-4-6 (A)
	Fast transient burst	1KV 5/50 Tr/Th ns 5kHz Repetition rate	IEC61000-4-4 (B)
	Surge	LEVEL 4	EN61000-4-5 Differential mode 1KV, Common mode 2KV (B)

Note: (A)-normal performance within the range of technical requirements; (B)-allows the performance to be temporarily reduced, not allowed to reset and interrupt; (R)-after the test, the device should not show physical damage or failure (including software Damage) phenomenon, damage to the protective device (fuse) caused by external interference signals is allowed. After replacing the protective device and resetting the operating parameters, the device can operate normally.

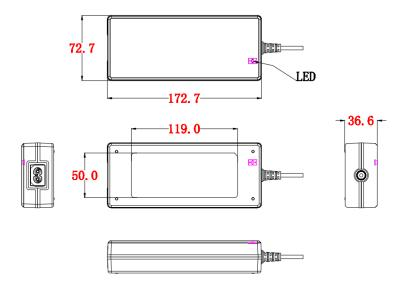
#### 6. Environmental test requirements

NO.	Project	Technical index	Criteria or criteria
1	High temperature operation	40°C	Minimum input voltage, full load, working for 24 hours, normal performance
2	Low temperature operation	-10 ℃	Minimum input voltage, full load, working for 24 hours, normal performance
3	High temperature storage	70 ℃	48 hours, two hours at room temperature, normal work
4	Low temperature	-40 ℃	48 hours, two hours at room temperature, normal work

	storage		
5	Vibration	5-9Hz, amplitude 3.5 mm; 9-200Hz, acceleration 10 m/s2; 3 axis directions, sweep vibration 5 times in each direction (about 3 × 50 minutes);	(1) Components (2) appearance (3) Various indicators
6	Shock	Pulse contact time 6mS; Acceleration 250 m / s2; Six faces with 500 collisions in each direction;	<ul><li>(1) Components</li><li>(2) appearance</li><li>(3) Various indicators</li></ul>

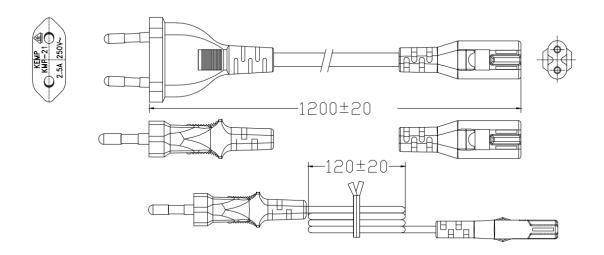
#### 7. Mechanical characteristics and connector definition (unit: mm)

**Outline dimension** (Unit: mm) length × width ×height=172.7\*72.7\*36.6

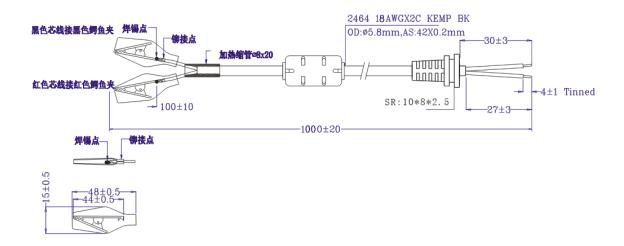


Tolerance of outline dimension is  $\pm 0.5$ mm, others are  $\pm 0.2$ mm in the diagram;

### (1) Input plug



#### (2) Output plug



## (3) Net weight 0.5kg, Gross weight 0.6kg

#### 8. Precautions

- (1) Read the instructions carefully before using the power supply.
- (2) Check if your input socket can withstand the maximum current.

#### 9. Packaging, transportation, storage

#### (1) Packaging

The packing box contains the product name, model, manufacturer's logo, inspection

certificate from the manufacturer's quality department, and the date of manufacture.

#### (2) Transportation

It is suitable for the transportation of cars, boats, and airplanes. It should be covered, protected from sun, and handled carefully during transportation.

#### (3) Storage

When the product is not in use, it should be stored in a packing box. The ambient temperature of the warehouse is -40  $^{\circ}$  C to + 70  $^{\circ}$  C and the relative humidity is 5% to 95%. No hazardous gas, flammable, explosive products and corrosion are allowed in the warehouse Chemical products without strong mechanical vibration, shock and strong magnetic field. The packaging box should be at least 20 cm high from the ground and at least 50cm away from the wall, heat source, window or air inlet. The storage period under these conditions is generally 1 year, the inspection should be repeated after 1 year.

#### 10. Reliability

- 1、MTBF≥50Khour (25°C, full load)
- 2, Life time≥ 2 years